
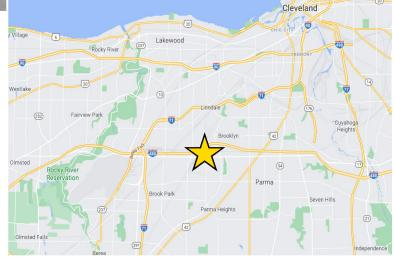
FOR SALE

## 38,247 SF Industrial Building on 1.27 Acres 11440 Brookpark Rd., Brooklyn, OH 44130



#### PROPERTY OVERVIEW

- · 38,247 SF on 1.27 Acres with frontage on Brookpark Rd
- User building or Redevelopment Opportunity
- · Excellent visibility on Brookpark Rd
- · Convenient access to I-480, I-71 and Cleveland Hopkins Airport
- · Contractors dream to fix up and add value
- · 10', 16' and 21' clear height
- · One dock and two drive-in doors
- · 2, 5, & 10 ton cranes
- Offered for Sale at: \$995,000



View in Google Maps



### FOR SALE

## 38,247 SF Industrial Building on 1.27 Acres 11440 Brookpark Rd., Brooklyn, OH 44130

#### **Summary Profile**

2000-2010 Census, 2021 Estimates with 2026 Projections Calculated using Weighted Block Centroid from Block Groups

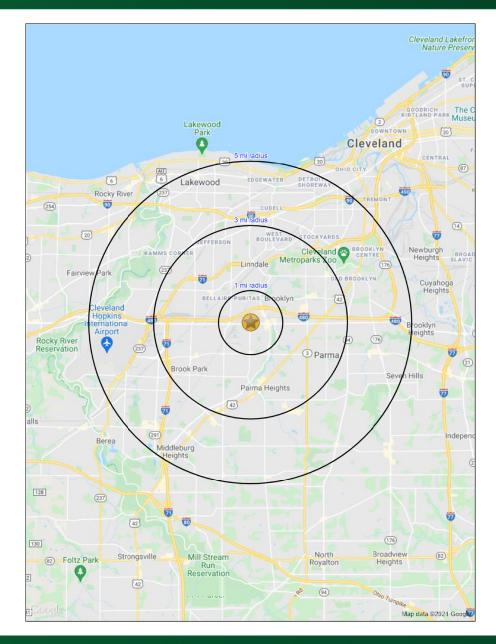
Lat/Lon: 41.4192/-81.7682

11440 Brookpark Rd	1 mi	3 mi	5 mi
Cleveland, OH 44130	radius	radius	radius
Population			
2021 Estimated Population	6,404	124,532	335,580
2026 Projected Population	6,199	121,011	324,881
2010 Census Population	6,800	131,930	352,993
2000 Census Population	7,522	139,308	380,468
Projected Annual Growth 2021 to 2026	-0.6%	-0.6%	-0.6%
Historical Annual Growth 2000 to 2021	-0.7%	-0.5%	-0.6%
2021 Median Age	38.9	39.0	38.7
Households			
2021 Estimated Households	2,858	54,040	146,116
2026 Projected Households	2,809	53,206	143,359
2010 Census Households	2,985	56,413	151,355
2000 Census Households	3,254	58,629	159,668
Projected Annual Growth 2021 to 2026	-0.3%	-0.3%	-0.4%
Historical Annual Growth 2000 to 2021	-0.6%	-0.4%	-0.4%
Race and Ethnicity			
2021 Estimated White	73.6%	78.2%	76.3%
2021 Estimated Black or African American	13.9%	10.3%	11.0%
2021 Estimated Asian or Pacific Islander	3.8%	3.1%	2.9%
2021 Estimated American Indian or Native Alaskan	0.3%	0.3%	0.4%
2021 Estimated Other Races	8.3%	8.1%	9.4%
2021 Estimated Hispanic	11.2%	12.4%	14.3%
Income			
2021 Estimated Average Household Income	\$70,780	\$65,428	\$66,764
2021 Estimated Median Household Income	\$49,216	\$51,348	\$50,900
2021 Estimated Per Capita Income	\$31,592	\$28,433	\$29,172
Education (Age 25+)			
2021 Estimated Elementary (Grade Level 0 to 8)	4.9%	4.4%	4.7%
2021 Estimated Some High School (Grade Level 9 to 11)	9.3%	8.6%	8.3%
2021 Estimated High School Graduate	40.9%	37.2%	32.7%
2021 Estimated Some College	23.4%	22.4%	22.0%
2021 Estimated Associates Degree Only	6.7%	8.9%	8.5%
2021 Estimated Bachelors Degree Only	9.6%	13.0%	16.0%
2021 Estimated Graduate Degree	5.2%	5.5%	7.8%
Business			
2021 Estimated Total Businesses	362	3,395	9,670
2021 Estimated Total Employees	9,361	49,344	129,550
2021 Estimated Employee Population per Business	25.8	14.5	13.4
2021 Estimated Residential Population per Business	17.7	36.7	34.7
©2021 Sites USA Chandler Arizona 480-491-1112 Demographic Source: Applied Geographic Solutions 5/2021 TIGER Geography - RS			

02021, Sites USA, Chandler, Arizona, 480-491-1112 Demographic Source: Applied Geographic Solutions 5/2021, TIGER Geography - RS1

his report was produced using data from private and government sources deemed to be reliable. The information herein is provided without representation or warranty.

page 1 of 1





#### FOR SALE

# 38,247 SF Industrial Building on 1.27 Acres 11440 Brookpark Rd., Brooklyn, OH 44130

