Blind Perch Restaurant

3700 Liberty Ave, Vermilion, OH 44089



PROPERTY OVERVIEW

- · 2,400 SF Freestanding Fully Fixtured Restaurant for Sale
- · Located at Lighted Intersection on a 0.56 Acre Hard Corner Parcel
- · D-1, D-2, D-3 Liquor Licenses in Place and Active
- · Fully Fixtured Kitchen With 12' Hood and Ansul System
- · Property Positioned on Route 6 With Great Visibility and Parking
- · Concrete Patio in Back of Building
- · Partially Finished, Dry Basement With Plenty of Storage Space
- · Offered for Sale at: \$425,000



View in Google Maps

3 Miles

11,314

4.715

\$65,484

\$91,737

4,651

Tom Grasso 216.861.5429

Vincenzo Calabrese 216.861.5286

5 Miles

24,225

\$70,731

\$90,110

9,514

9,912

10 Miles

104,996

\$54,650

\$67,597

32,701

43,701





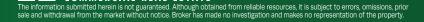
Population

Households

Median HH Inc


Average HH Inc

Daytime Pop



Blind Perch Restaurant

3700 Liberty Ave, Vermilion, OH 44089





Tom Grasso
☐ 216.861.5429

☑ tomgrasso@hannacre.com

Vincenzo Calabrese

216.861.5286

Blind Perch Restaurant

3700 Liberty Ave, Vermilion, OH 44089

SUMMARY PROFILE

2000-2010 Census, 2020 Estimates with 2025 Projections

Calculated using Weighted Block Centroid from Block Groups

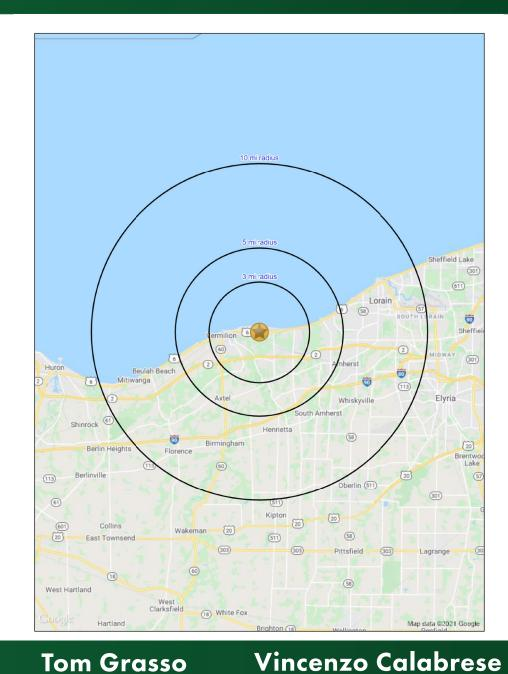
Lat/Lon: 41.4252/-82.3211

				RS
3700	Liberty Ave	3 mi radius	5 mi radius	10 mi radius
/erm	ilion, OH 44089			
	2020 Estimated Population	11,314	24,225	104,996
POPULATION	2025 Projected Population	10,887	23,641	107,187
	2010 Census Population	11,485	24,061	105,275
	2000 Census Population	11,539	22,735	109,795
	Projected Annual Growth 2020 to 2025	-0.8%	-0.5%	0.4%
	Historical Annual Growth 2000 to 2020	-	0.3%	-0.2%
	2020 Median Age	45.6	45.5	42.3
ноиѕеногрѕ	2020 Estimated Households	4,715	9,912	43,701
	2025 Projected Households	4,591	9,804	45,263
	2010 Census Households	4,617	9,450	42,142
	2000 Census Households	4,457	8,714	42,270
	Projected Annual Growth 2020 to 2025	-0.5%	-0.2%	0.7%
	Historical Annual Growth 2000 to 2020	0.3%	0.7%	0.2%
RACE AND ETHNICITY	2020 Estimated White	95.2%	91.7%	77.49
	2020 Estimated Black or African American	1.1%	3.4%	11.7%
	2020 Estimated Asian or Pacific Islander	0.5%	1.0%	0.89
	2020 Estimated American Indian or Native Alaskan	0.2%	0.2%	0.4%
ᇤ	2020 Estimated Other Races	3.0%	3.7%	9.6%
	2020 Estimated Hispanic	4.4%	6.6%	16.6%
INCOME	2020 Estimated Average Household Income	\$91,737	\$90,110	\$67,59
	2020 Estimated Median Household Income	\$65,484	\$70,731	\$54,650
	2020 Estimated Per Capita Income	\$38,314	\$36,997	\$28,229
EDUCATION (AGE 25+)	2020 Estimated Elementary (Grade Level 0 to 8)	2.1%	1.9%	3.3%
	2020 Estimated Some High School (Grade Level 9 to 11)	6.6%	6.5%	8.89
	2020 Estimated High School Graduate	32.4%	31.4%	34.7%
	2020 Estimated Some College	19.8%	21.1%	23.5%
	2020 Estimated Associates Degree Only	10.9%	11.6%	11.19
	2020 Estimated Bachelors Degree Only	17.4%	18.0%	12.2%
	2020 Estimated Graduate Degree	10.8%	9.5%	6.4%
BUSINESS	2020 Estimated Total Businesses	397	640	2,64
	2020 Estimated Total Employees	4,651	9,514	32,70
	2020 Estimated Employee Population per Business	11.7	14.9	12.4
	2020 Estimated Residential Population per Business	28.5	37.8	39.7

2021, Sites USA, Chandler, Arizona, 480-491-1112

e 1 of 1

Demographic Source: Applied Geographic Solutions 11/2020, TIGER Geography



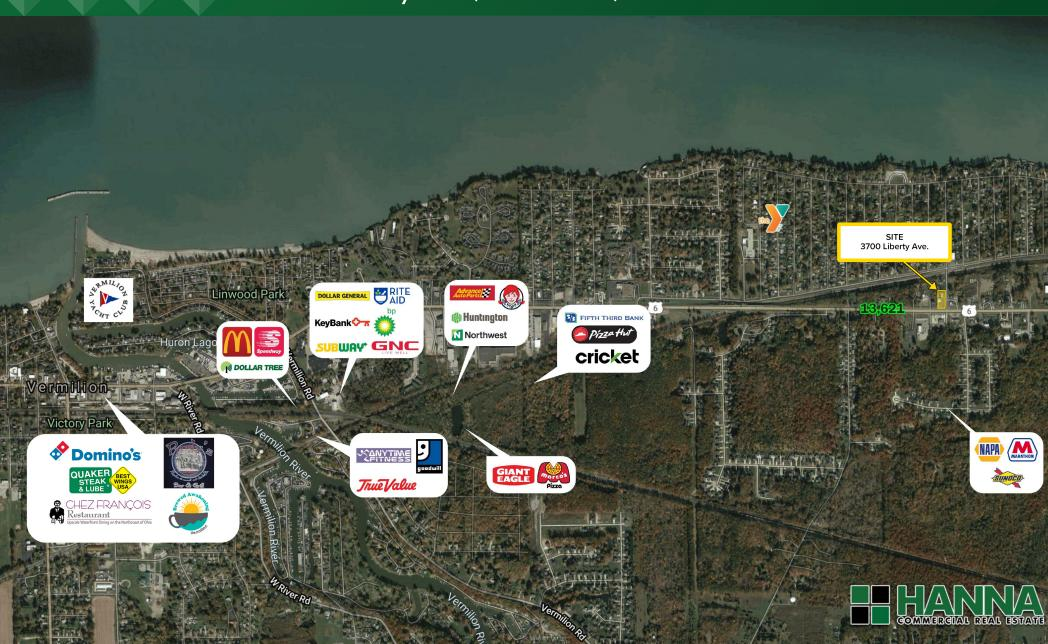


Tom Grasso 216.861.5429

216.861.5286

Blind Perch Restaurant

3700 Liberty Ave, Vermilion, OH 44089





Tom Grasso
☐ 216.861.5429

☑ tomgrasso@hannacre.com

Vincenzo Calabrese

216.861.5286