FOR LEASE OR SALE



BUILDING 47,000 SF


PROPERTY INFORMATION

- Cranes 20 ton and 15 ton capacity
- 16' to 36' clear heights
- 440/220/3 phase power
- 4 Drive-in doors
- 1,500 SF of offices
- Close proximity to I-90
- 47,000 SF

6515 Juniata Ave, Cleveland, OH 44103 Chris Hondlik & Mike Berland

JUNIATA AVE

6515 Juniata Avenue Cleveland, OH 44103

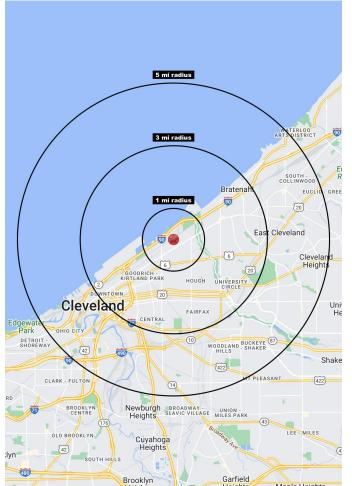


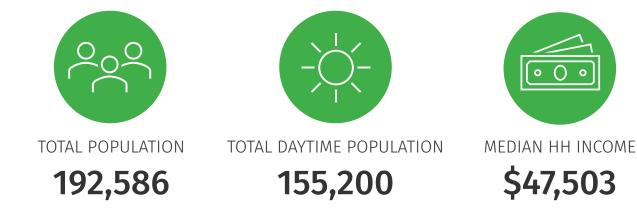
Chris Hondlik • ChrisHondlik@HannaCRE.com • 216.861.5686 Mike Berland • MikeBerland@HannaCRE.com • 216.839.2032



The information submitted herein is not guaranteed. Although obtained from reliable resources, it is subject to errors, omissions, prior sale and withdrawal from the market without notice. Broker has made no investigation and makes no representation of the property.

6515 Juniata Avenue Cleveland, OH 44103





2023 Population Summary	1 Mile	3 Miles	5 Miles
Total Population	6,632	78,433	192,586
Households	3,103	34,782	87,009
Daytime Population	6,194	77,056	155,200
2023 Household Income	1 Mile	3 Miles	5 Miles
Average Income	\$50,547	\$50,308	\$68,782
Median Income	\$32,211	\$34,443	\$47,503

Chris Hondlik • ChrisHondlik@HannaCRE.com • 216.861.5686 Mike Berland • MikeBerland@HannaCRE.com • 216.839.2032



The information submitted herein is not guaranteed. Although obtained from reliable resources, it is subject to errors, omissions, prior sale and withdrawal from the market without notice. Broker has made no investigation and makes no representation of the property.